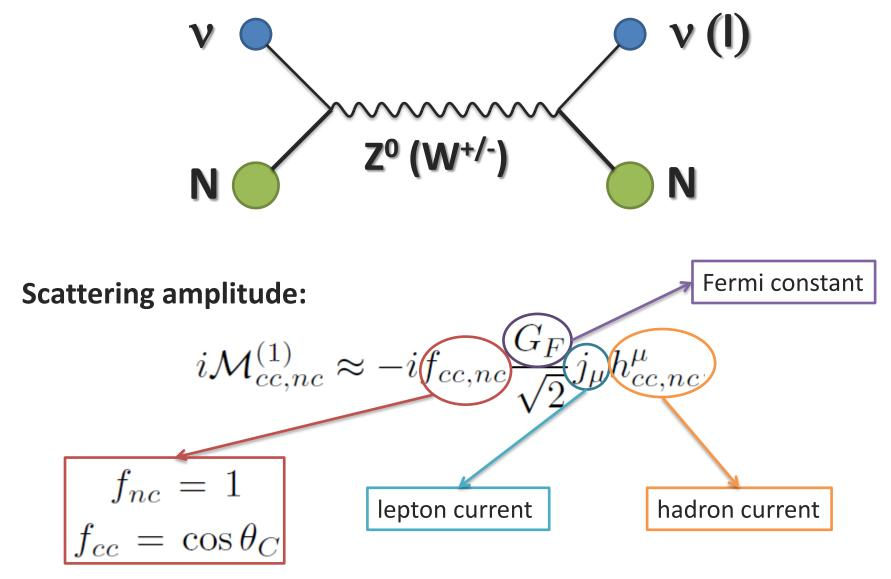
MEC in MB NCEL data analysis

- Neutrino-nucleon elastic scattering
- Meson Exchange Currents (MEC)
- MiniBooNE (MB) data
- NuWro based analysis of the MB data

Seminarium ZFN, 14.10.2013 Tomasz Golan, Krzysztof Graczyk, Cezary Juszczak, and Jan Sobczyk

Analysis of the MB data

Elastic scattering off nucleon



ZFN (2013-10-14)

Lepton current

$$j_{\mu} = \overline{u(k')\gamma^{\mu}(1-\gamma_5)u(k)}$$

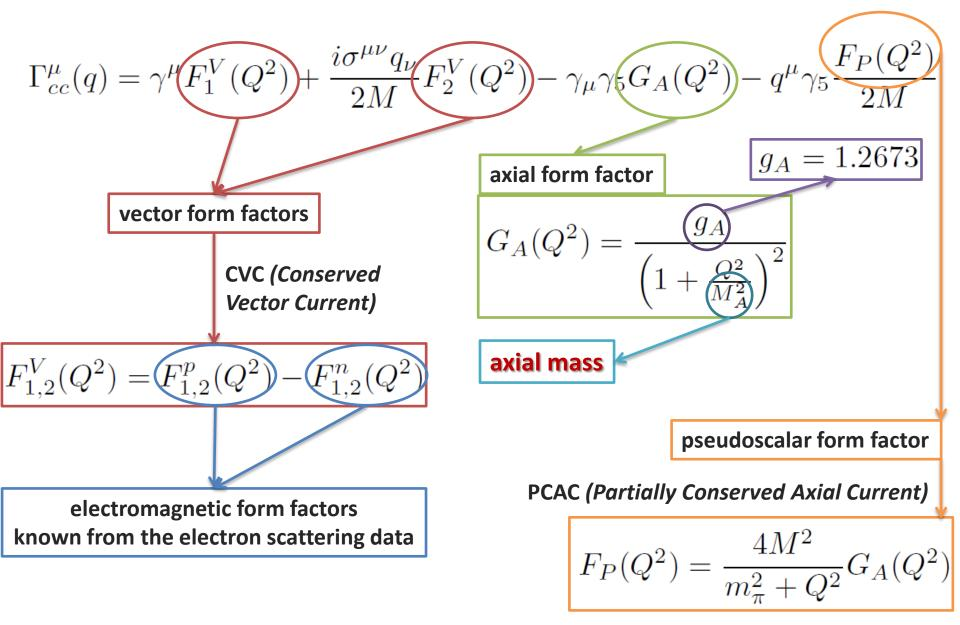
initial and final lepton fields

Hadron current

$$h^{\mu}_{cc,nc}(q) = \overline{u}(p')\Gamma^{\mu}_{cc,nc}(q)u(p)$$
 initial and final hadron fields

Γ^{μ} needs the phenomenological input!

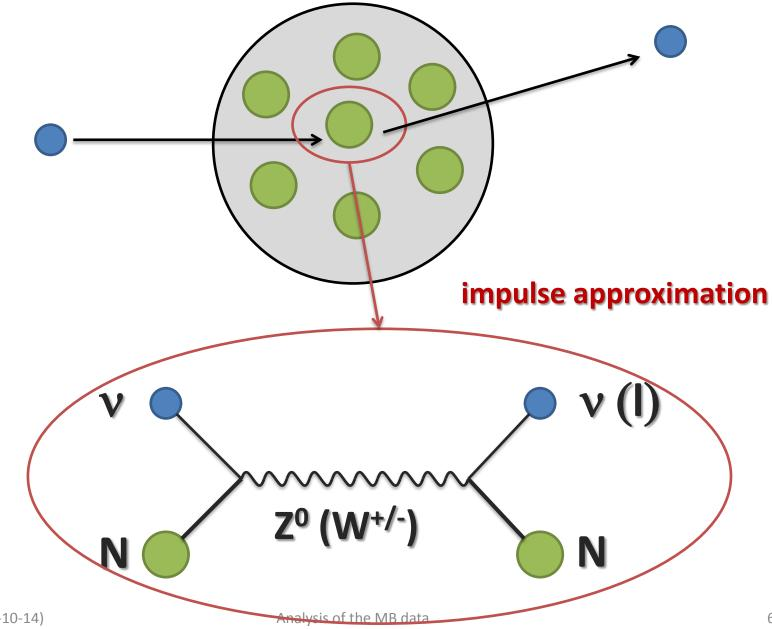
Hadronic vertex for CC



Hadronic vertex for NC

$$\begin{split} \Gamma^{\mu}_{NC,p(n)} &= \gamma^{\mu} F_{1}^{NC,p(n)} + \frac{i\sigma^{\mu\nu}q_{\nu}}{2M} \gamma^{\mu} F_{2}^{NC,p(n)} - \gamma^{\mu}\gamma_{5} G_{A}^{NC,p(n)} \\ F_{1,2}^{NC,p(n)}(Q^{2}) &= \pm \frac{1}{2} \left\{ F_{1,2}^{p}(Q^{2}) - F_{1,2}^{n}(Q^{2}) \right\} - 2\sin^{2}\theta_{W} F_{1,2}^{p(n)}(Q^{2}) - \frac{1}{2} F_{1,2}^{s}(Q^{2}) \\ & \\ \mathbf{Strange form factor = 0} \\ G_{A}^{NC,p(n)}(Q^{2}) &= \pm \frac{1}{2} G_{A}(Q^{2}) - \frac{1}{2} G_{A}^{s}(Q^{2}) \\ & \\ \mathbf{Strange axial form factor} \\ G_{A}^{s}(Q^{2}) &= \frac{(g_{A}^{s})}{\left(1 + \frac{Q^{2}}{M_{A}^{2}}\right)^{2}} \\ & \\ \mathbf{to be obtained from the experiment} \end{split}$$

Elastic scattering off nucleus

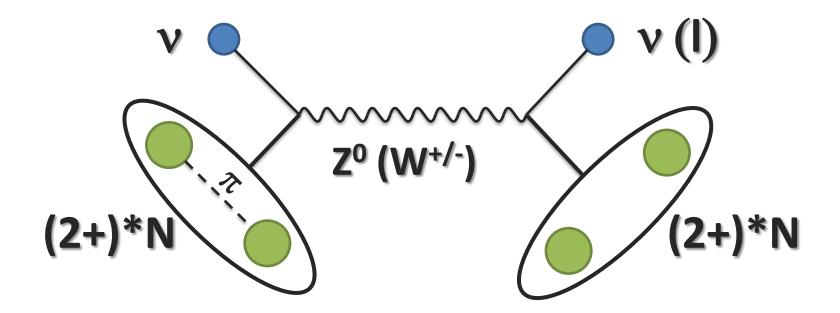


Axial mass measurements

Experiment	Target	<e<sub>v> [GeV]</e<sub>	M _A [GeV]	Reference
ANL	D	0.5 -> 6	1.00 +/- 0.05	PRD 26, 537 (1982)
FNAL	D	27	1.05 +0.12/-0.16	PRD 28, 436 (1983)
BNL	D	1.6	1.07 +0.040/-0.045	PRD 42, 1331 (1990)
BNL	Fe	0.5 -> 6	1.05 +/- 0.2	PRL 22, 1014 (1969)
CERN	CF ₃ Br	0.5 -> 6	0.94 +/- 0.17	PRD 16, 3103 (1977)
BNL	HC, Al (?)	0.5 -> 6	1.06 +/- 0.05	PRD 35, 785 (1987)
SKAT	CF ₃ Br	9.0	1.04 +/- 0.05 +/- 0.14	ZPhysC 45, 551 (1990)
NOMAD	С	24	1.05 +/- 0.02 +/- 0.06	EurPhJC 63, 355 (2009)
К2К	H ₂ O	1.3	1.20 +/- 0.12	PRD 74, 052002 (2006)
MINOS	Fe	10 -> 30	1.26 +/- 0.17	AIPCon 1189, 133 (2009)
MiniBooNE	CH ₂	0.81	1.35 +/- 0.17	PRD81, 013005 (2010)

MEC was not included in the analysis.

Meson Exchange Currents



There are 3 models implemented in NuWro:

- IFIC group model (Nieves et al.) for CC
- Lyon group model (Marteau et al.) for CC
- Transverse Enhancement (TE) model (Bodek et al.) for CC i NC

Transverse Enhancement model

The MEC contribution is introduced by a modification of the vector magnetic form factors:

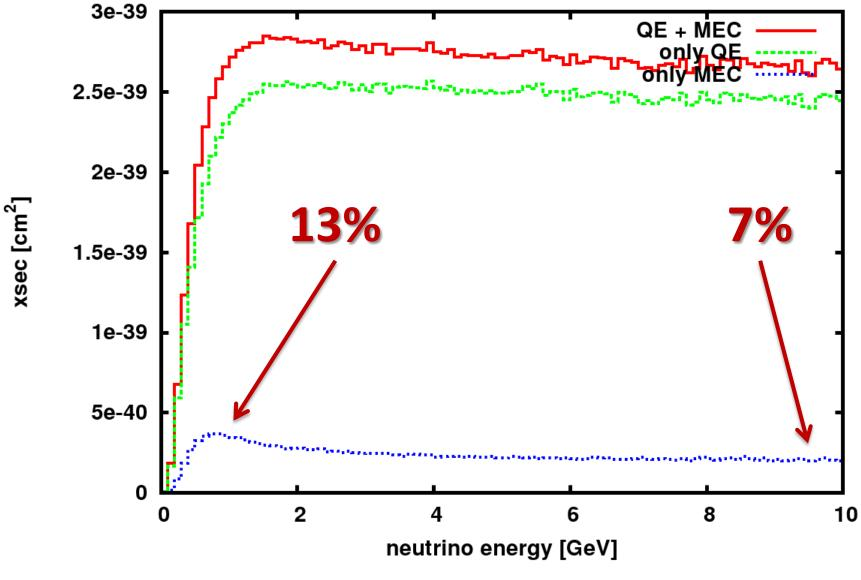
$$G_M^{p,n} \to \tilde{G}_M^{p,n} = \sqrt{1 + AQ^2 \exp\left(-\frac{Q^2}{B}\right)} G_M^{p,n}(Q^2)$$

 $A = 6 \text{ GeV}^{-2}$ and $B = 0.34 \text{ GeV}^2$ are set from the electron scattering data.

The MEC cross section is calculated from the difference:

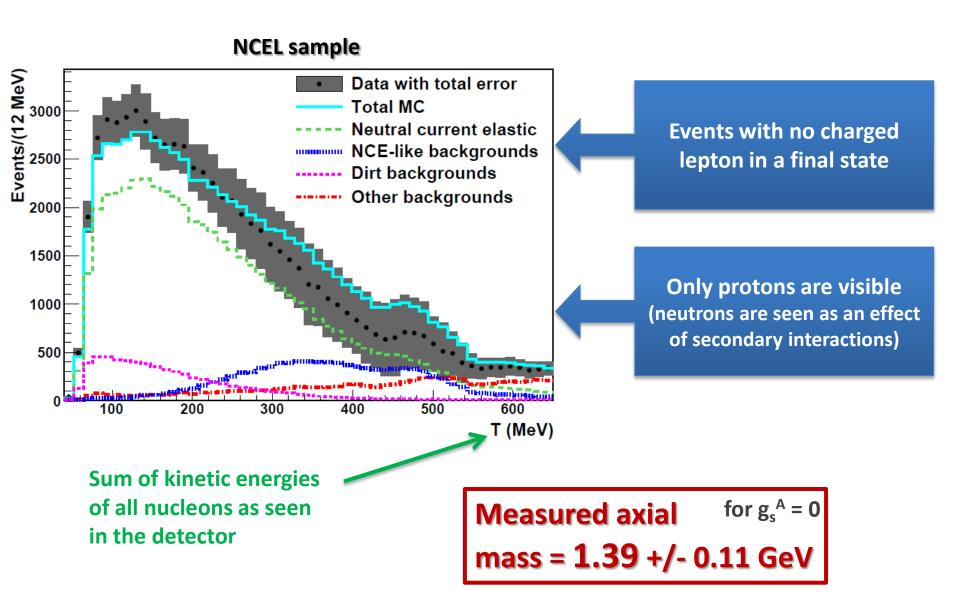
$$\frac{d^2 \sigma^{\text{MEC}}}{dq d\omega} \equiv \frac{d^2 \sigma^{\text{NCE}}}{dq d\omega} (\tilde{G}_M^{p,n}) - \frac{d^2 \sigma^{\text{NCE}}}{dq d\omega} (G_M^{p,n})$$

Cross section per nucleon (NC elastic and MEC)



Analysis of the MB data

MiniBooNE data (PRD 82, 092005 (2010))



MiniBooNE data (PRD 82, 092005 (2010))

NCEL high energy sample (v p \rightarrow v p) / (v N \rightarrow v N) on CH $_2$ 0.5 Measured strange quark contribution to the form factors 0.4 (for MA = 1.35 GeV): 0.3 $g_{A}^{s} = 0.08 + / - 0.26$ 0.2 Data with total error MC, $\Delta s = -0.5$, M_A=1.35 GeV MC, $\Delta s = 0.0$, M_A=1.35 GeV 0.1 MC, ∆s = 0.5, M_x=1.35 GeV 650 750 350 400 450 500 550 600 700 T (MeV)

" $vp \rightarrow vp$ " = events with proton above Cherenkov treshold and $\theta > 60^{\circ}$

one can assume that those are events on proton without reinteractions

Unfolding procedure

- MB data are presented as a function of recontructed kinetic energy (v)
- theory predicts distributions in true kinetic energy (μ)
- unfolding procedure translate $\mu \leftrightarrow \nu$

response matrix

 $\nu_{j}^{MC} = \sum_{i} R_{ij}^{(1)} \mu_{i}^{(1)} + \sum_{i} R_{ij}^{(2)} \mu_{i}^{(2)}$ $+ \sum_{i} R_{ij}^{(3)} \mu_{i}^{(3)} + \sum_{i} R_{ij}^{(4)} \mu_{i}^{(4)}$ $+ \sum_{i} R_{ij}^{(5)} \mu_{i}^{(5)} + \nu_{j}^{BKG}$

5. NCE-like background (π production + absorption)

There is no MEC in MB analysis!

dirt and other backgrounds

Potential signals:

1. scattering on hydrogen

4. scattering on neutron

2. scattering on proton w/o FSI

3. scattering on proton with FSI

Reponse matrices

- five 51x51 matrices for NCEL sample
 - for true kinetic energy: 50 bins from 0 to 900 MeV
 - + one overflow
 - for recontructed kinetic energy: 51 bins from 40 to 650 MeV
- ten 30x30 matrices for NCEL high energy sample
 - (5 for numerator and 5 for denominator)
 - for true kinetic energy: 28 bins from 300 to 900 MeV
 - + one overflow and one underflow
 - for reconstructed kinetic energy: 30 bins od 350 to 800 MeV
- each column is normalized to the efficiency

NCEL Sample Proton no FSI

NCEL Sample Proton FSI

0.04

0.035

0.03

0.025

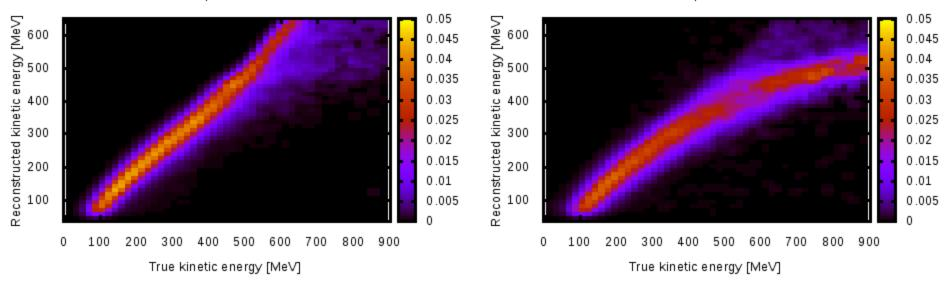
0.02

0.015

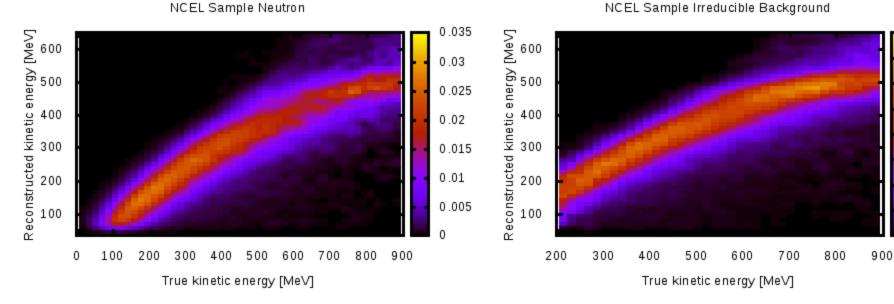
0.01

0.005

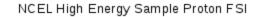
0

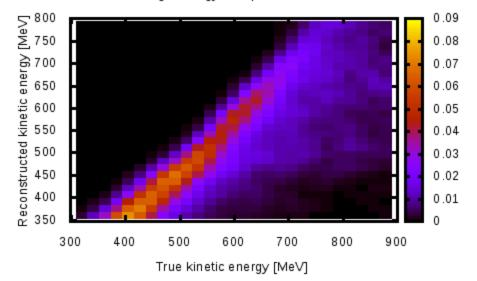


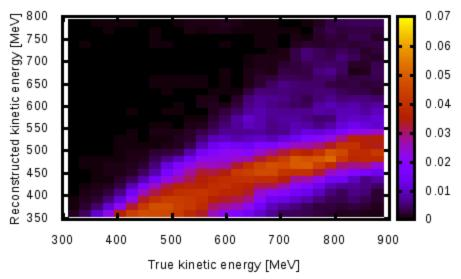
NCEL Sample Neutron



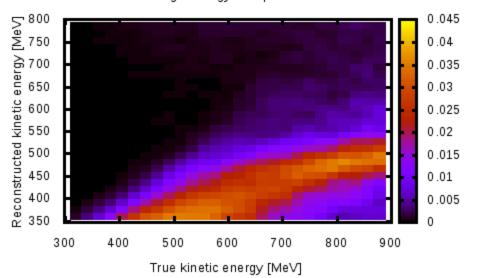
NCEL High Energy Sample Proton no FSI



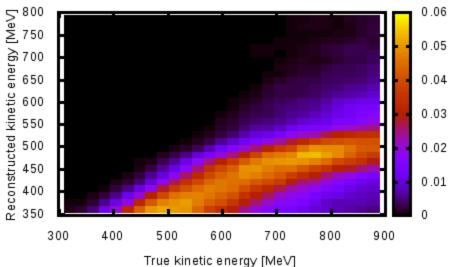


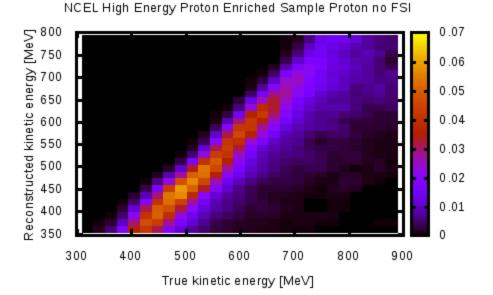


NCEL High Energy Sample Neutron

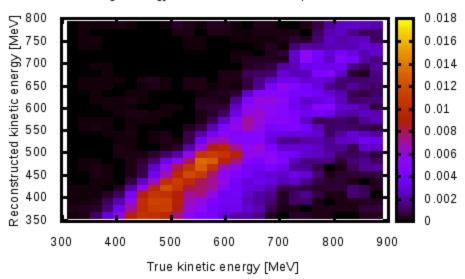


NCEL High Energy Sample Irreducible Background

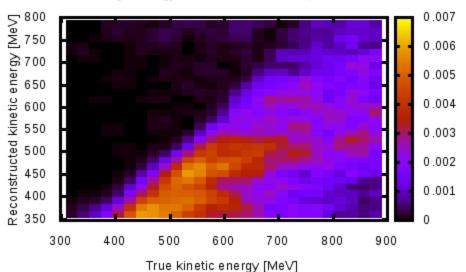




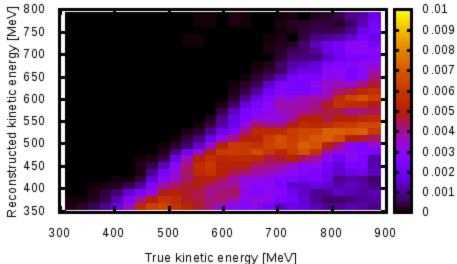
NCEL High Energy Proton Enriched Sample Proton FSI



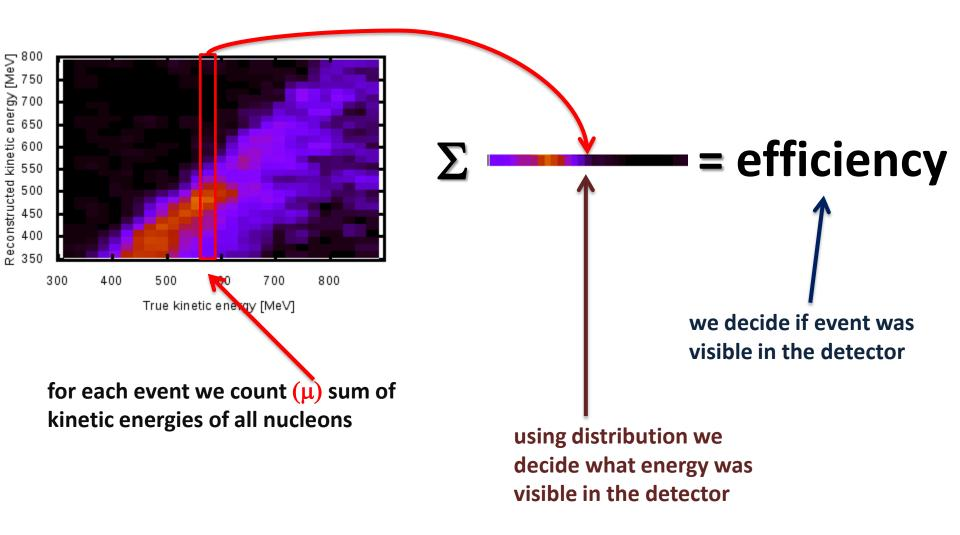
NCEL High Energy Proton Enriched Sample Neutron



NCEL High Energy Proton Enriched Sample Irreducible Background



Our unfolding procedure



Our unfolding procedure for MEC

- there was no MEC in MB analysis
- In MEC the interaction occurs on two nucleons
- we can not treat each nucleon separately

(single proton may not create enough PMT hits to be visible, but together they can)

we count μ for all nucleons in final state

and use reponse matrix for signal:

- on neutron, for events with two neutrons in final state
- on proton with FSI, for other cases

Proton-enriched for MEC

• if there is a proton with $\theta > 60^{\circ}$, we translate its energy to reconstructed (as for proton w/o FSI signal) and check if it is above Cherenkov treshold to decide if the event gives contribution to the numerator of the ratio

Results

Following the MiniBooNE procedure we assume $g_A^s = 0$ and obtain (from the first observable):

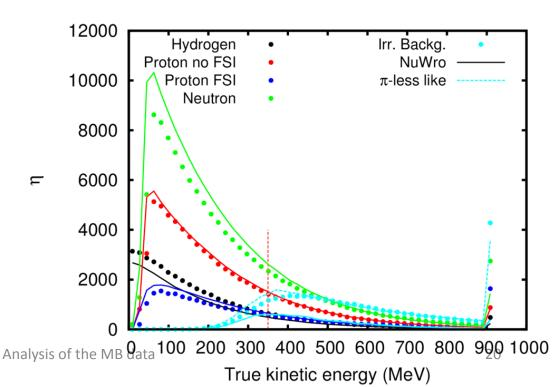
M_A = **1.47 +/- 0.10** GeV (MB result: M_A = **1.39 +/- 0.11** GeV)

Using the $M_A = 1.47$ GeV we extract the strangeness from the second observable with the result:

$$g_A^s = 0.24 + - 0.46$$
 (MB result: $g_A^s = 0.08 + - 0.26$)

The difference comes from π -less Δ decay present in NUANCE, but not in NuWro.

It would be double counting, as we are going to include MEC.



ZFN (2013-10-14)

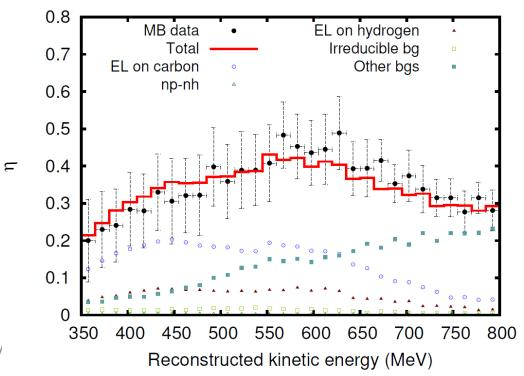
The ratio

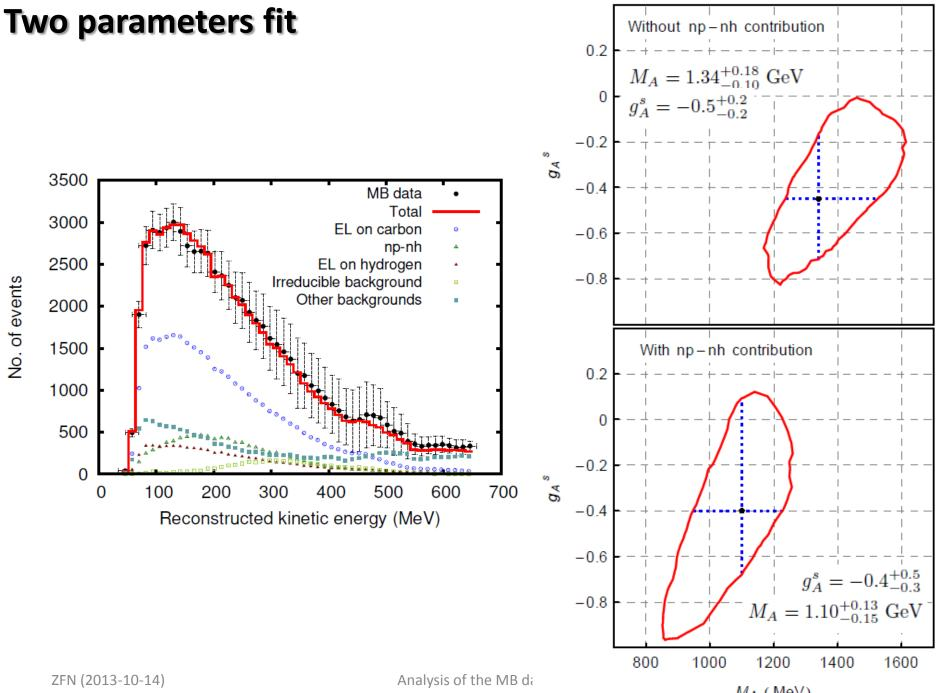
In a further part of the analysis we decide to not look at the ratio:

- It is very sensitive to other backgrounds.
- In this energy range there is quite large contribution from irreducible background.

Analy

 Using toy models based on TE model, but with modified distribution of energy transfer (based on Nieved model), we checked that the ratio it is very sensitive on that.





MA (MeV)

Summary

- including the MEC in the MB data analysis lead to axial mass value consistent with older measurements
- the ratio is very sensitive on the strange quark contribution to the from factors, however, it is also very sensitive to the background and dynamics model of MEC
- further investigation of neutral current would be very interesting and could discriminate between the models of MEC